



Product Specifications

Full Color Asynchronous Control Card

HD-C35C

V2.2 20200630

Shenzhen Huidu Technology Co., Ltd



1. System Overview

HD-C35C Full Color Asynchronous Controller System is a LED control system that supports mobile APP control, Web remote control and offline play HD Video.

Support computer control software *HDPlayer*, mobile phone control software *LedArt* and *HD Cloud Platform*.

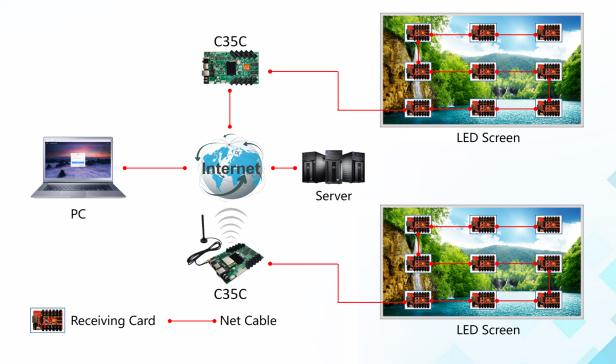
HD-C35C integrated sending card and receiving card function, can single cassette with small screen, can also add HD-R series receiving card control bigger screen.

| Product | Туре | Functions | | |
|--------------------------|----------|--|--|--|
| Async controller Card | HD-C35C | Asynchronous core control panel, with storage capabilities, can be connected to the screen modules, with 10 lines HUB75E port. | | |
| Receiving Card | R Series | Connected with screen, Showing program in Screen. | | |
| Control Software | HDPlayer | Screen parameters setting, edit & send program etc. | | |

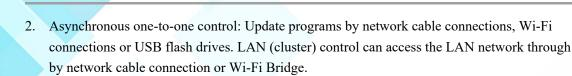
Controlling System Configuration

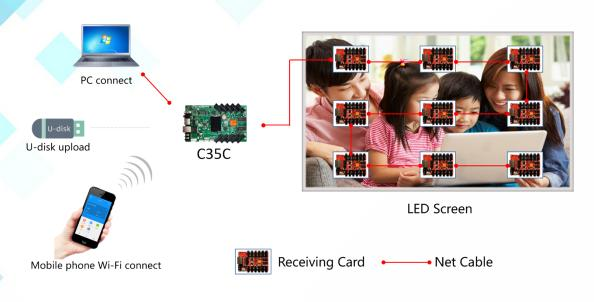
2. Control Mode

 Internet unified management: The play box can be connected to the Internet through 4G (optional), network cable connection, or Wi-Fi Bridge.



Shenzhen Huidu Technology Co., Ltd





3. Product Features

➢ Control Range: 1024*512.

灰度科技

- ➢ 4GB memory, support expending memory by U-disk.
- Support HD video hardware decoding, 60Hz frame rate output.
- Support widest 1024 pixel, Highest 1024.
- > No need set IP address, it could be identified by controller ID automatically.
- > Unified management of more LED display through Internet or LAN.
- Support Wi-Fi connection, Mobile APP management.
- Equipped 3.5mm standard audio interface output.
- Support 4G connect to Internet (Optional).
- Equipped with 10 lines HUB75E port, can be used for one receiving card.



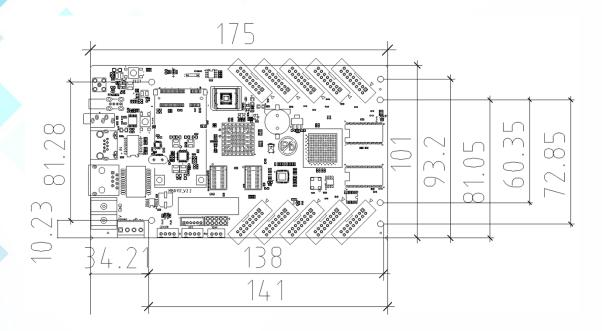
4. System Function List

| Module type | Compatible with indoor and outdoor full color and single color module | | | | |
|------------------------|---|--|--|--|--|
| | Support conventional chip and mainstream PWM chip | | | | |
| Scan Mode | Static to 1/64 scan mode | | | | |
| Control Range | 1024*512, widest 1024, highest 1024 | | | | |
| Gray Scale | 256-65536 | | | | |
| Basic functions | Video, Pictures, Gif, Text, office, Clocks, Timing etc. | | | | |
| Basic functions | Remote, Temperature, Humidity, Brightness etc. | | | | |
| | Support 1080P HD video hardware decoding, direct transmission, without transcoding waiting. | | | | |
| Video format | 60Hz frame frequency output; | | | | |
| | AVI, WMV, MP4, 3GP, ASF, MPG, FLV, F4V, MKV, MOV, DAT, VOB, TRP, TS, WEBM, etc. | | | | |
| Image Format | Support BMP,GIF,JPG,PNG,PBM,PGM,PPM,XPM,XBM etc. | | | | |
| Text | Text editing, Image, Word, Txt, Rtf, Html etc. | | | | |
| Document | DOC, DOCX, XLSX, XLS, PPT, PPTX etc.Office2007Document format. | | | | |
| Time | Classic Analog clock, digital clock and of clock with image background. | | | | |
| Audio output | Double track stereo audio output. | | | | |
| Memory | 4GB Flash memory; Indefinite expanding of U-disk memory. | | | | |
| Communication | 100M RJ45 Ethernet, 4G (Internet), Wi-Fi, USB, LAN. | | | | |
| Working Temperature | -20°C-80°C | | | | |
| Port | IN:5V DC*1, 100 Mbps RJ45*1, USB 2.0*1, test button*1 | | | | |
| | OUT:1Gbps RJ45*1, AUDIO*1 | | | | |
| Power | 8W | | | | |

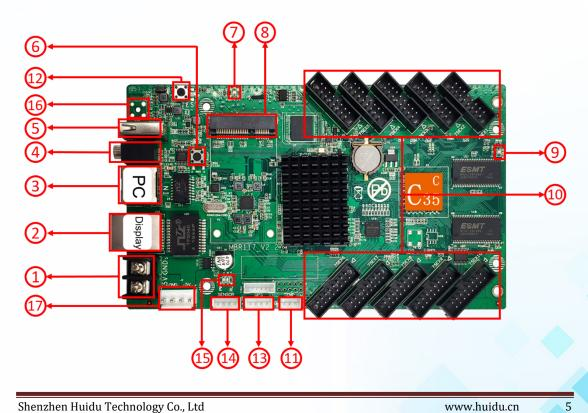


5. Dimension Chart

HD- C35C dimension chart follow:



6. Interface Description



Shenzhen Huidu Technology Co., Ltd

灰度科技 HUIDU TECHNOLOGY

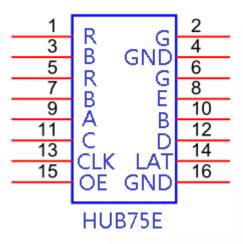
- 1. Power Supply port: connected 5V DC power supply.
- 2. Output network port: 1Gbps network port, connect to receiving card.
- 3. Input Network port: Connect to PC or router.
- 4. Audio output port: support standard two-track stereo output.
- 5. USB port: connected to USB device, e.g. U-disk, Mobile hard disk etc.
- 6. Recovery button: Reply to default parameters.
- 7. Wi-Fi and 4G module indicator light: Wi-Fi and 4G module work state.
- 8. Mini PCIE port: connected Wi-Fi or 4G module (Optional).
- 9. Display indicator light: working status is Flicking.
- 10. HUB75E port: connected to LED modules.
- 11. Temp port: connected temp sensor.
- 12. Test button: LED screen burn-in test.
- 13. GPS port: connected GPS module.
- 14. Sensor port: connected S108 and S208 sensor.
- 15. Controller work state indicator light: D1 is Power lamp, D2 is RUN lamp.
- 16. Antenna connector socket: weld antenna socket of Wi-Fi or 4G (Optional).
- 17. Power supply port: connected to 5V DC power supply, it same to '1'.

Note: Due to the modular design of some accessories of the control card, it is optional to install according to the functions required by the user. It may be normal for the actual product and the specification picture to be different (such as 8 and 16).



7. Interface Definition

Onboard 10 HUB75E port



8. Basic Parameters

| | Minimum | Typical | Maximum | |
|-------------------------------------|---------------|---------|---------|--|
| Rated voltage(V) | 4.2 | 5.0 | 5.5 | |
| Storage temperature(°C) | -40 | 25 | 105 | |
| Work environment temperature(°C) | -40 | 25 | 80 | |
| Work environment humidity (%) | 0.0 | 30 | 95 | |
| Net weight (kg) | | | | |
| Certificate | CE, FCC, RoHS | | | |

Precaution

- 1) To ensure that the control card is stored during normal operation, make sure the battery on the control card is not loose,
- In order to ensure the long-term stable operation of the system; please try to use the standard 5V power supply voltage.

Shenzhen Huidu Technology Co., Ltd